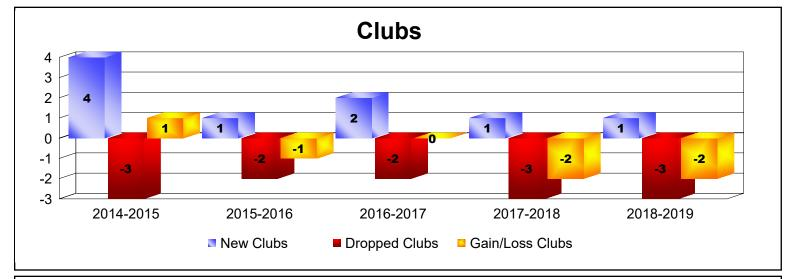
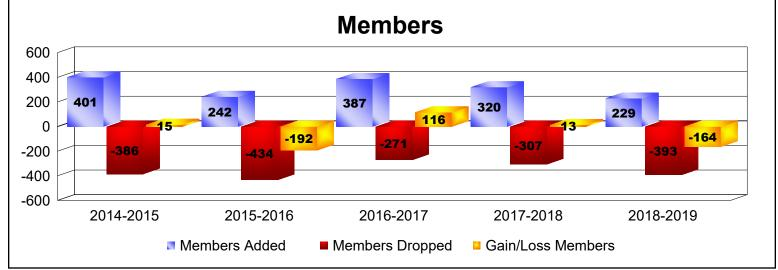
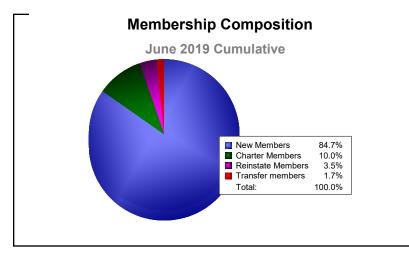
District LC 8

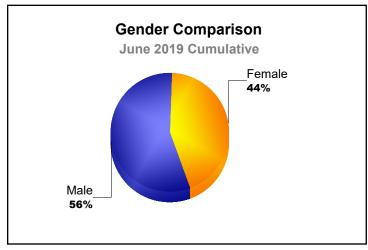
As of June 2019 Cumulative

Year	New Clubs	Dropped Clubs	Gain/ Loss Clubs	New Members	Charter Members	Reinstate Members	Transfer Members	Total Member Added	Total Members Dropped	Gain/ Loss Members
2014-2015	4	-3	1	260	119	13	9	401	-386	15
2015-2016	1	-2	-1	204	27	7	4	242	-434	-192
2016-2017	2	-2	0	336	44	4	3	387	-271	116
2017-2018	1	-3	-2	276	34	8	2	320	-307	13
2018-2019	1	-3	-2	194	23	8	4	229	-393	-164
Average	2	-3	-1	254	49	8	4	316	-358	-42









MBR0065 Page 1 of 1 10/23/2019 1:29:17PM